

End-of-Month Reflection

Extension Activity













End-of-Month Reflection

Materials:

- Bankability End-of-Month Reflection
- Student Bank Statement
- Bankability Dollars
- Bankability Dollar Tracker
- Yes/No Answer Board

Directions:

Use the provided End-of-Month Reflection to incorporate into your monthly routines. Students will use this form to reflect on their monthly earnings, goals, and progress toward their monthly budget.

Differentiation:

- **Tier 1**: Students can write a sentences or bulleted sequence to explain their financial habits and future goals. (ex. Did you reach your goals for this month?)
- **Tier 2**: Students can verbally describe or explain their reflections toward their monthly progress.
- **Tier 3**: Students can use yes/no Image Board or a thumbs up/down to explain their financial habits. (Ex. Did stay within your budget?)







Directions: Use your monthly Bank Statement to answer the questions below.

Total Income:

 What was yo 	r total income	this month?
---------------------------------	----------------	-------------

0	Amount:			

Total Expenses:

 List your main categories of expenses this month (Bills, Rewards, Fees).

Categories and Amounts:

Category	Amount
0	\$
	\$
	\$

Were	there any unexpected expenses?
•	Yes [] No []
•	If yes, describe the expenses:
Did y	ou stay within your budget for each category?
•	Yes [] No []
•	If no, explain what happend:
What	financial choices are you proud of this month?
Is the	ere anything you would like to improve about your spending or saving
habits	s?
What	did you learn about your spending or saving patterns?







Directions: Use your monthly Bank Statement to answer the questions below.

Total Income:

 What was yo 	r total income	this month?
---------------------------------	----------------	-------------

0	Amount:			

Total Expenses:

List your main categories of expenses this month

• Categories and Amounts:

Category	Amount
Bills	\$
Purchases	\$
Fees	\$







Did you stay within your budget for each category?

Bills	Yes / No
Purchases	Yes / No
Fees	Yes / No

What financial choices are you proud of this month?







Low/No fees



Saving money

Is there anything you would like to improve about your spending or saving habits?



Pay bills on time



Spend less on purchases



Save more



Date





Directions: Use your monthly Bank Statement to answer the questions below.

Total Income:


- What was your total income this month?
 - Amount: _____

Total Expenses:

Categories and Amounts:

Category	Did you spend money on this?
Bills	Yes No
Purchases	Yes No
Fees	Yes No


Were there any unexpected expenses?



Did you stay within your budget for each category?

Bills	Yes / No
Purchases	Yes / No
Fees	Yes / No

Are you proud of your earning and spending this month?



Is there anything you would like to improve about your spending or saving habits?







Spend less on purchases



Supplemental Materials

Digitability














Payroll □
Period □

1st-14th 15th-30th/31st

Google Template

110,								
10,000								
1040 100 ASIA								
texis licker solos								
13								
121								
le alla								
a me								
Student Name								
Stud								





BANKABILITY & THE SOCIAL ECONOMY LEVEL 1: WORKPLACE CULTURE

SE1.GOALS MY INCOME GOALS: WARM UP ACTIVITY

Directions: Keep this page safe! After each lesson, mark down the date and the dollars you earned.



Access the interactive Google Template Version.

DATE	GOAL Income	DOLLARS EARNED:
























































Date



YES OR NO IMAGE EXCHANGE CARD

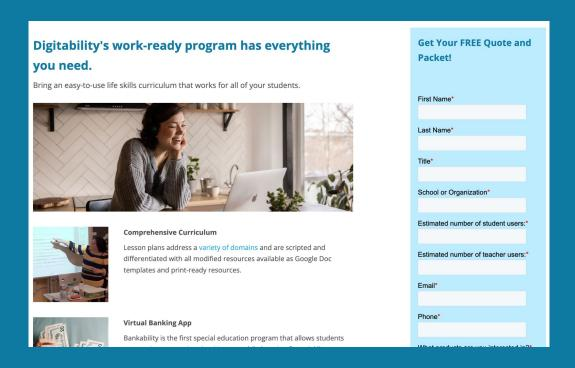
SE1.IEC.Y/N

Directions: To make a selection, right click on the YES or No box.



Like this resource? Want more?

Request a quote to unlock the complete Digitability and Bankability program!



Click Here!









