# Digitability



### May Week 1 Password Safety







TechCrunch



#### **Instructions:**

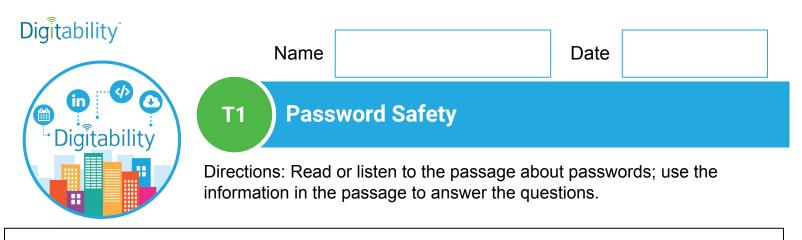
- 1) Tell students they are going to learn about how and why it is important to keep their passwords secure. Tell students, *"It is important to keep passwords secure to protect your information.*"
- 2) Distribute work sheets to students.
- 3) Tell students, **"Read the passage at the top of your paper. Using the** information in the passage, answer the questions about password safety."

#### **Differentiated Instruction:**

- Tier 1: Students will answer open ended questions regarding password safety.
- Tier 2: Students will select the correct answer regarding password safety
- Tier 3: Students will select Yes or No to answer questions regarding password safety.
- Optional- Read the passage aloud with your students or have your students take turns reading the passage aloud.

#### **Incorporate Bankability:**

- Students may receive Bankability dollars for correct answers.
- Students may receive Bankability dollars for following directions and participating.



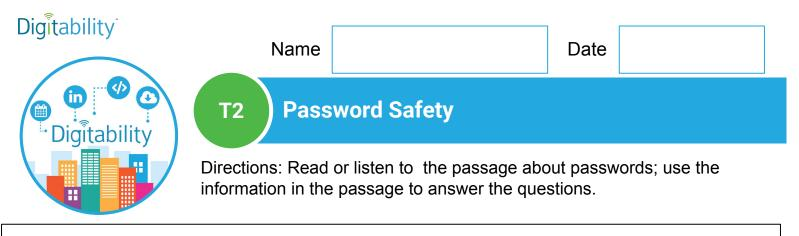
When it comes to passwords, it's important to keep them safe and secure. You should only share your passwords with trusted adults, like family members or teachers, who can help you with online accounts. It's not a good idea to use your name, birthday, or address as a password because they're easy for others to guess. Instead, try using a mix of uppercase and lowercase letters, numbers, and symbols to make your password strong and hard to crack. Keeping your passwords secure is important because they protect your personal information and keep your online accounts safe from people who might want to do harm. So remember, keep your passwords to yourself and make them strong!

1. Who should you safely share your passwords with?

2. Why should you not use your name, birthday, or address as a password?

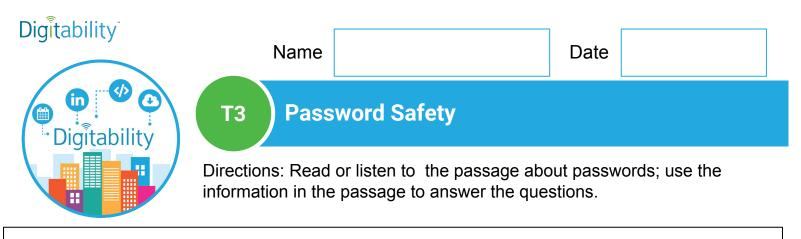
3. What can you use in your password to make it difficult for people to guess?

4. Why do you need to keep your passwords secure?



When it comes to passwords, it's important to keep them safe and secure. You should only share your passwords with trusted adults, like family members or teachers, who can help you with online accounts. It's not a good idea to use your name, birthday, or address as a password because they're easy for others to guess. Instead, try using a mix of uppercase and lowercase letters, numbers, and symbols to make your password strong and hard to crack. Keeping your passwords secure is important because they protect your personal information and keep your online accounts safe from people who might want to do harm. So remember, keep your passwords to yourself and make them strong!

1. Who should you safely share your passwords with?								
С	Э.	trusted adults k	Э.	yo	ur fri	ends		
2. Why should you not use your name, birthday, or address as a password?								
С	Э.	You might forget k	Э.	The	ey're	easy to guess		
3. What can you use in your password to make it difficult for people to guess?								
С	Э.	Uppercase and lowercase le	tte	rs	b.	Your school name		
4. Why do you need to keep your passwords secure?								
С	Э.	To protect your information		b.	Υοι	I don't need to		



When it comes to passwords, it's important to keep them safe and secure. You should only share your passwords with trusted adults, like family members or teachers, who can help you with online accounts. It's not a good idea to use your name, birthday, or address as a password because they're easy for others to guess. Instead, try using a mix of uppercase and lowercase letters, numbers, and symbols to make your password strong and hard to crack. Keeping your passwords secure is important because they protect your personal information and keep your online accounts safe from people who might want to do harm. So remember, keep your passwords to yourself and make them strong!

1. Should you share your passwords with your friends?	Yes	No No
2. Should use your name, birthday, or addre as a password?	yes	No No
3. Should you use letters, numbers, and syn in your password?	nbols Yes	No
4. Should your password be kept secure?	Yes	No No





## **Supplemental Materials**








TechCrunch








**Directions:** Keep this page safe! After each lesson, mark down the date and the dollars you earned.



Access the interactive Google Template Version.

DATE	<b>GOAL Income</b>	<b>DOLLARS EARNED:</b>





**Find All Bills Here**