



June Week 1 Using Google Calendar







TechCrunch





Digitability is the only scalable, STEM-focused model that continues to be recognized as an innovative solution to the unemployment crisis facing a large – and growing – population of those with disabilities. Whereas less than 30% of people with disabilities are employed, 70% of Digitability graduates obtain full-time employment.



Something for EVERY Student: The needs of individuals who participate in Digitability run the gamut. All of your resources are extensively differentiated to support a wide range of cognitive, communication and behavioral needs.



JOBS

Reduce Time Planning & Progress Monitoring: Digitability manages your existing special education priorities into a streamlined process. We have all the tools to enhance existing programming or serve as a foundation for innovative programming at any school or in any classroom.

Program Resources Include:

- ✓ 700+ Digital Literacy Lesson Plans
- ✓ 200+ Social, Communication & Behavior Resources
- ✓ 600+ Workplace Readiness Activities
- ✓ 100+ Functional Academic Resources
- ✓ 900+ Interactive Online Activities

- ✓ IEP Goal Bank and Progress Reports
- ✓ Data Dashboard to Track IEP Transition Data
- ✓ Year-long, teacher coaching on Evidence-based Practices

TechCrunch

Earn Amazon Gift Cards! Our teacher coaching and professional development services reward each teacher with Amazon Gift cards throughout their process of achieving mastery of evidence-based practices and improving transition outcomes for students.

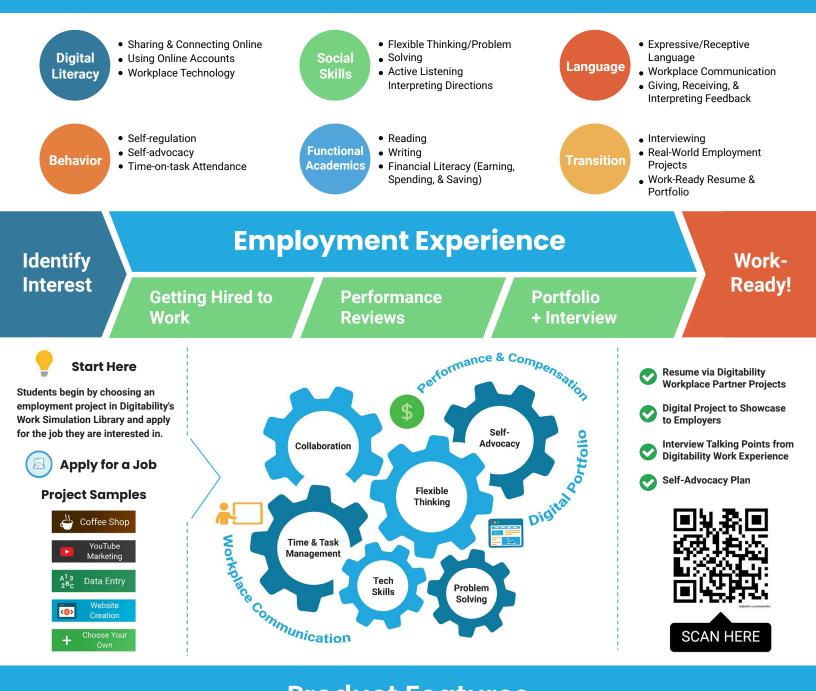


Students Obtain Full-Time Employment: Each student graduates with a work-ready, skills-based portfolio and the social/emotional ability to persevere, self-regulate and self-advocate in learning environments that simulate "real-world" workplace settings. Digitability's program for today's modern workplaces has been featured on MSNBC, CNET, NPR, TechCrunch, Ted Talks, and showcased at Silicon Valley's Social Innovation Summit.

For more information visit digitability.com or contact: info@digitability.com

Digitability Award-Winning Curriculum

Curriculum Categories



Product Features

Lesson Plan Resources



Lesson Plans

Video Lesson Library

Differentiated Assessments and Activities

Google Drive Templates (Docs, Sheets, Slides and more!)



Teacher Support 1:1 Year-Long Coaching

Evidence-Based Practices Training 🔍

Reward Program





The First Virtual Banking System for **Special Education Students**

Bankability allows students to experience a modern banking app while learning financial literacy and workplace behavior.

Earn Virtual Money

Earnings	
Gross Pay	\$105.00
Deductions	
- Behaviors	-\$12.00
- Federal Income tax (15%)	-\$15.75
- State Income Tax (5%)	-\$5.25
Net Pay	\$72.00

Students earn a classroom currency for behavior and receive direct deposits into their checking account each payday.

Pay Bills & Purchase Rewards

Date	Description	Category	Amount
11/1/23	Digitability Pay	Income	\$72
11/4/23	Rent	Bill	-\$10
11/6/23	Extra Snack	Reward	-\$2
11/6/23	WiFi	Bill	-\$5
11/6/23	Youtube Time	Reward	-\$5

Customize classroom bills and rewards, run payroll, and approve purchase requests from their Bankability dashboard.

Budgeting Tools

Digitability

Set a Budget	
Income	\$180 of \$200
Purchase	\$15 of \$50
Bills	\$50 of \$100
Fees	\$15 of \$30

Budgeting tools allow students to practice financial decision-making, budgeting, and record-keeping in a controlled environment.

Track Progress



Logged behavior dollars help teachers track behavior overtime. Reports can be generated and shared at the click of a button.

Customize

Rewards for Purchase		
reward type	amount	
YouTube Time	10	
Movie Day	10	
Preferred Activity	5	
Classroom Bills		
bill type	amount	
Rent	20	
Electric Bill	10	

Teachers can customize classroom bills and rewards, run payroll, and approve purchase requests all from their Bankability dashboard.

Behavior Support



Designed by experts, Bankability develops self-regulation strategies and replacement behaviors with comprehensive lesson plans included.

Visit www.digitability.com/bankability to learn more about bringing Bankability to your organization today.



Instructions:

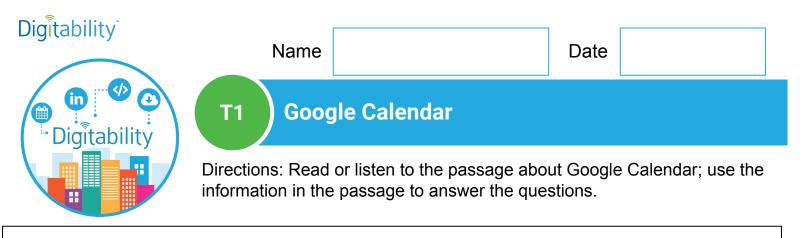
- 1) Tell students they are going to learn about using Google Calendar. Tell students, "Google Calendar is a tool you can use to remember events, important dates, and appointments."
- 2) Distribute work sheets to students.
- 3) Tell students, "Read the passage at the top of your paper. Answer the questions about using Google Calendar based on the details provided in the passage."

Differentiated Instruction:

- Tier 1: Students will answer open ended questions about using Google Calendar.
- Tier 2: Students will select the correct answer about using Google Calendar.
- Tier 3: Students will select Yes or No to answer questions about using Google Calendar.
- Optional- Read the passage aloud with your students or have your students take turns reading the passage aloud.

Incorporate Bankability:

- Students may receive Bankability dollars for correct answers.
- Students may receive Bankability dollars for following directions and participating.



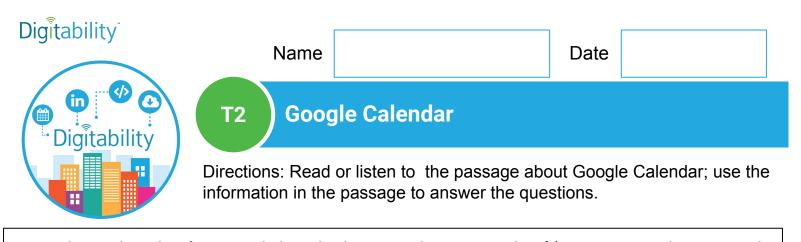
Google Calendar is a tool that helps you keep track of important dates and events. You can find your Google Calendar by going to the Google website and clicking on the "Apps" button, then selecting "Calendar." You can use Google Calendar to remember things like birthdays, homework due dates, and appointments. If you want to share your Google Calendar with someone else, you can click the three dots by the name of your calendar, click on "settings and sharing", and add the person you want to share your calendar with. This lets you send a link to your calendar to friends or family. You might need to share your Google Calendar with your parents or teachers, so they can help you remember important events.

1. What is the Google Calendar?

2. Where can you go to access your Google Calendar?

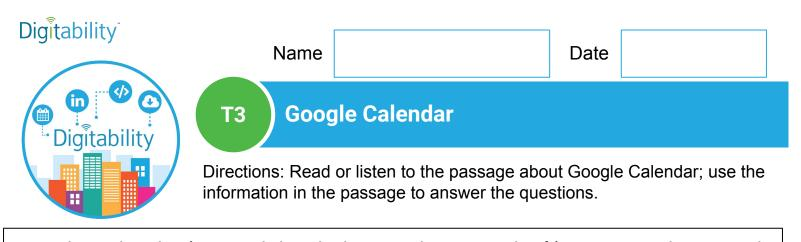
3. How are you able to share your Google Calendar?

4. Who might you need to share your Google Calendar with?



Google Calendar is a tool that helps you keep track of important dates and events. You can find your Google Calendar by going to the Google website and clicking on the "Apps" button, then selecting "Calendar." You can use Google Calendar to remember things like birthdays, homework due dates, and appointments. If you want to share your Google Calendar with someone else, you can click the three dots by the name of your calendar, click on "settings and sharing", and add the person you want to share your calendar with. This lets you send a link to your calendar to friends or family. You might need to share your Google Calendar with your parents or teachers, so they can help you remember important events.

1. What is the Google Calendar?					
a.	A way to send email	b. A tool to keep track of dates and events			
2. Where can you go to access your Google Calendar?					
a.	The "apps" button on Google's website	b.	Ву	goir	ng to calendar.net
3. How are you able to share your Google Calendar?					
a.	By telling someone about it			b.	By sending a link
4. Who might you need to share your Google Calendar with?					
a.	Teachers and Parents		b.	Any	vone who asks



Google Calendar is a tool that helps you keep track of important dates and events. You can find your Google Calendar by going to the Google website and clicking on the "Apps" button, then selecting "Calendar." You can use Google Calendar to remember things like birthdays, homework due dates, and appointments. If you want to share your Google Calendar with someone else, you can click the three dots by the name of your calendar, click on "settings and sharing", and add the person you want to share your calendar with. This lets you send a link to your calendar to friends or family. You might need to share your Google Calendar with your parents or teachers, so they can help you remember important events.

1. Can Google Calendar help you keep up with appointments and events? Yes	No PI No
2. Do you find your Google Calendar by going to Calendar.net? Yes	No
3. Are you able to share your Google Calendar by clicking on the "settings and Yes sharing" button?	
4. Are you able to share your Google Calendar with teachers or parents? Yes	





Supplemental Materials








TechCrunch







Directions: Keep this page safe! After each lesson, mark down the date and the dollars you earned.



Access the interactive Google Template Version.

DATE	GOAL Income	DOLLARS EARNED:





Find All Bills Here