

Digitability is the only scalable, STEM-focused model that continues to be recognized as an innovative solution to the unemployment crisis facing a large – and growing – population of those with disabilities. Whereas less than 30% of people with disabilities are employed, 70% of Digitability graduates obtain full-time employment.



Something for EVERY Student: The needs of individuals who participate in Digitability run the gamut. All of your resources are extensively differentiated to support a wide range of cognitive, communication and behavioral needs.



JOBS

Reduce Time Planning & Progress Monitoring: Digitability manages your existing special education priorities into a streamlined process. We have all the tools to enhance existing programming or serve as a foundation for innovative programming at any school or in any classroom.

Program Resources Include:

- ✓ 700+ Digital Literacy Lesson Plans
- ✓ 200+ Social, Communication & Behavior Resources
- ✓ 600+ Workplace Readiness Activities
- ✓ 100+ Functional Academic Resources
- ✓ 900+ Interactive Online Activities

- ✓ IEP Goal Bank and Progress Reports
- ✓ Data Dashboard to Track IEP Transition Data
- ✓ Year-long, teacher coaching on Evidence-based Practices

TechCrunch

Earn Amazon Gift Cards! Our teacher coaching and professional development services reward each teacher with Amazon Gift cards throughout their process of achieving mastery of evidence-based practices and improving transition outcomes for students.

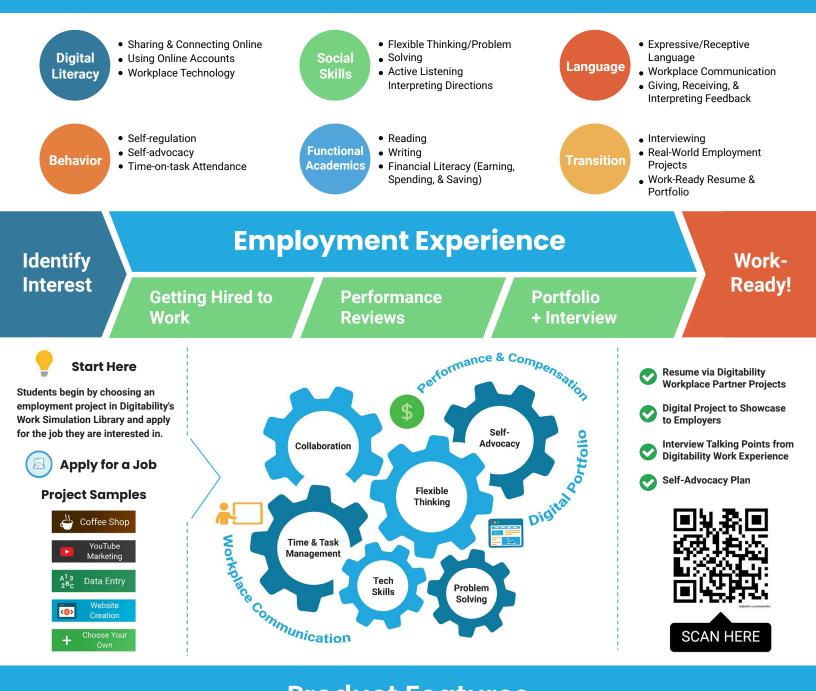


Students Obtain Full-Time Employment: Each student graduates with a work-ready, skills-based portfolio and the social/emotional ability to persevere, self-regulate and self-advocate in learning environments that simulate "real-world" workplace settings. Digitability's program for today's modern workplaces has been featured on MSNBC, CNET, NPR, TechCrunch, Ted Talks, and showcased at Silicon Valley's Social Innovation Summit.

For more information visit digitability.com or contact: info@digitability.com

Digitability Award-Winning Curriculum

Curriculum Categories



Product Features

Lesson Plan Resources



Lesson Plans

Video Lesson Library

Differentiated Assessments and Activities

Google Drive Templates (Docs, Sheets, Slides and more!)



Teacher Support 1:1 Year-Long Coaching

Evidence-Based Practices Training 🔍

Reward Program





The First Virtual Banking System for **Special Education Students**

Bankability allows students to experience a modern banking app while learning financial literacy and workplace behavior.

Earn Virtual Money

Earnings	
Gross Pay	\$105.00
Deductions	
- Behaviors	-\$12.00
- Federal Income tax (15%)	-\$15.75
- State Income Tax (5%)	-\$5.25
Net Pay	\$72.00

Students earn a classroom currency for behavior and receive direct deposits into their checking account each payday.

Pay Bills & Purchase Rewards

Date	Description	Category	Amount
11/1/23	Digitability Pay	Income	\$72
11/4/23	Rent	Bill	-\$10
11/6/23	Extra Snack	Reward	-\$2
11/6/23	WiFi	Bill	-\$5
11/6/23	Youtube Time	Reward	-\$5

Customize classroom bills and rewards, run payroll, and approve purchase requests from their Bankability dashboard.

Budgeting Tools

Digitability

Set a Budget	
Income	\$180 of \$200
Purchase	\$15 of \$50
Bills	\$50 of \$100
Fees	\$15 of \$30

Budgeting tools allow students to practice financial decision-making, budgeting, and record-keeping in a controlled environment.

Track Progress



Logged behavior dollars help teachers track behavior overtime. Reports can be generated and shared at the click of a button.

Customize

Rewards for Purchase		
reward type	amount	
YouTube Time	10	
Movie Day	10	
Preferred Activity	5	
Classroom Bills		
bill type	amount	
Rent	20	
Electric Bill	10	

Teachers can customize classroom bills and rewards, run payroll, and approve purchase requests all from their Bankability dashboard.

Behavior Support



Designed by experts, Bankability develops self-regulation strategies and replacement behaviors with comprehensive lesson plans included.

Visit www.digitability.com/bankability to learn more about bringing Bankability to your organization today.





Name

WORKPLACE

Tier 1

Directions: Look at the Gmail Window. Add you recipient's email address and create an appropriate subject line. Decide what type of greeting card you want to create. Cut out the image that represents that greeting and write an email message to your recipient with at least three full sentences.

New Message	- 2	×
Recipients		
Subject		
Attach Image Here		
Sans Serif B I U A - E - E E E F II II		((×
Send <u>A</u> 0 A \$ 🖾 🕶 🙂 Saved		-



Name

WORKPLACE

Tier 2

Directions: Look at the Gmail Window. Add you recipient's email address and create an appropriate subject line. Decide what type of greeting card you want to create. Cut out the image that represents that greeting and write an email message to your recipient.

New Message _ 🖉 🗙
Recipients
Subject
Attach Image Here
Sans Serif \cdot $\cdot T \cdot$ B I U A \cdot $\equiv \cdot = = = = = = = = = = $
Send <u>A</u> 0 ▲ \$ I c=> (a) Saved I -



Name

WORKPLACE

Tier 3

Directions: Look at the Gmail Window. Identify the Recipient Line and the Subject Line. Decide what type of greeting card you want to create. Cut out the image and message that represents that greeting.

New Message _ 🖉 🗙
Recipients
Subject
Attach Image Here Attach Message Here
Sans Serif
Send <u>A</u> 0 ▲ \$ E c=> ⊙ Saved 音 -









Greeting Card Images


I hope your birthday is great! From,

I am very excited for you! From,

I hope I can see you soon! From,

Sorry you don't feel well! From,

Greeting Card Messages Tier 3






Directions: Keep this page safe! After each lesson, mark down the date and the dollars you earned.



Access the interactive Google Template Version.

DATE	GOAL Income	DOLLARS EARNED:





Find All Bills Here