



Digitability is the only scalable, STEM-focused model that continues to be recognized as an innovative solution to the unemployment crisis facing a large and growing – population of those with disabilities. Whereas less than 30% of people with disabilities are employed, 70% of Digitability graduates obtain full-time employment.



Something for EVERY Student: The needs of individuals who participate in Digitability run the gamut. All of your resources are extensively differentiated to support a wide range of cognitive, communication and behavioral needs.



Reduce Time Planning & Progress Monitoring: Digitability manages your existing special education priorities into a streamlined process. We have all the tools to enhance existing programming or serve as a foundation for innovative programming at any school or in any classroom.

Program Resources Include:

- √ 700+ Digital Literacy Lesson Plans
- ✓ 200+ Social, Communication & Behavior Resources
- √ 600+ Workplace Readiness Activities
- √ 100+ Functional Academic Resources
- √ 900+ Interactive Online Activities

- ✓ IEP Goal Bank and Progress Reports
- ✓ Data Dashboard to Track IEP Transition Data
- ✓ Year-long, teacher coaching on **Evidence-based Practices**

Earn Amazon Gift Cards! Our teacher coaching and professional development services reward each teacher with Amazon Gift cards throughout their process of achieving mastery of evidence-based practices and improving transition outcomes for students.





Students Obtain Full-Time Employment: Each student graduates with a work-ready, skills-based portfolio and the social/emotional ability to persevere, self-regulate and self-advocate in learning environments that simulate "real-world" workplace settings. Digitability's program for today's modern workplaces has been featured on MSNBC, CNET, NPR, TechCrunch, Ted Talks, and showcased at Silicon Valley's Social Innovation Summit.

For more information visit digitability.com or contact: info@digitability.com









Digitability Award-Winning Curriculum

Curriculum Categories



- Sharing & Connecting Online
- Using Online Accounts
- Workplace Technology



- Flexible Thinking/Problem Solving
- Active Listening
- Interpreting Directions



- Expressive/Receptive Language
- Workplace Communication
- Giving, Receiving & Interpreting Feedback



- Self-regulation
- Self-advocacy
- Time-on-Task Attendance



- Reading
- Writing
- Financial Literacy (earning, spending and saving)



- Interviewing
- Applying for Jobs
- ▲ Digital Projects

Identify Interest

Employment Experience

Getting Hired to Work

Performance Reviews

Portfolio + Interview

Work-Ready!



Start Here

Students begin by choosing an employment project in Digitability's Work Simulation Library and apply for the job they are interested in.



Apply for a Job

Project Samples







Performance & Compensation Self-Advocacy Collaboration **Flexible** Thinking Workplace Communication Tech Problem Skills Solving

- Resume via Digitability **Workplace Partner Projects**
- Digital Project to Showcase to Employers
- Interview Talking Points from **Digitability Work Experience**
- Self-Advocacy Plan





Product Features

Lesson Plan Resources



Video Lesson Library



Lesson Plans



Differentiated Assessments and Activities



Google Drive Templates (Docs, Sheets, Slides and more!)

IEP Process, Data, and Reporting



IEP Goal Bank



Weekly Emailed Student Updates



Data Dashboard

Teacher Support



1:1 Year-Long Coaching



Evidence-Based Practices Training



Rewards Program







The First Virtual Banking System for Special Education Students

Bankability allows students to experience a modern banking app while learning financial literacy and workplace behavior.

Online Banking is Here!

Bankability works with The Digitability Social Economy, where students earn (and later spend) virtual money for practicing workplace behavior. With Bankability, students now receive direct deposits on payday, review pay stubs and personal bank statements.





Pay Bills and Purchase Rewards

Using Bankability, students manage their checking and savings accounts, pay bills, shop, and review their finances all from their online bank account. Teachers can customize classroom bills and rewards, run payroll, and approve purchase requests all from their Bankability dashboard.

Data & IEP Progress Reports

Bankability also allows teachers to track workplace readiness progress using Digitability's Individual Education Program (IEP) Transition Goal Bank.
Assigning each dollar to a behavior will allow teachers to track that behavior overtime. Reports can be generated at the click of a button and shared with their Special Education Team.

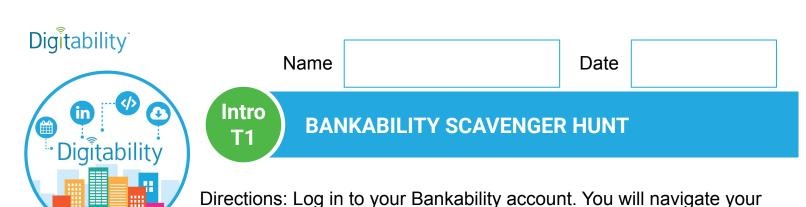




Student Name

Payroll ☐ 1st-14th
Period ☐ 15th-30th/31st

Google Template DOLLAR TRACKER 12/21/11



account to find answers to the following questions.

- 1. Log in to your Bankability account.
- 2. List the menu items you see in the top, right corner of your home page. (+1 participation dollar)
 - <u>ex. Home</u> • _____
- 3. Click on your "Badges" page. Which badges have you earned in the first unit, "Level 1 Social Economy: Workplace Culture?" (+2 participation dollar)
 - •
 - _____
 - _____
 - _____
 - _____
 - _____

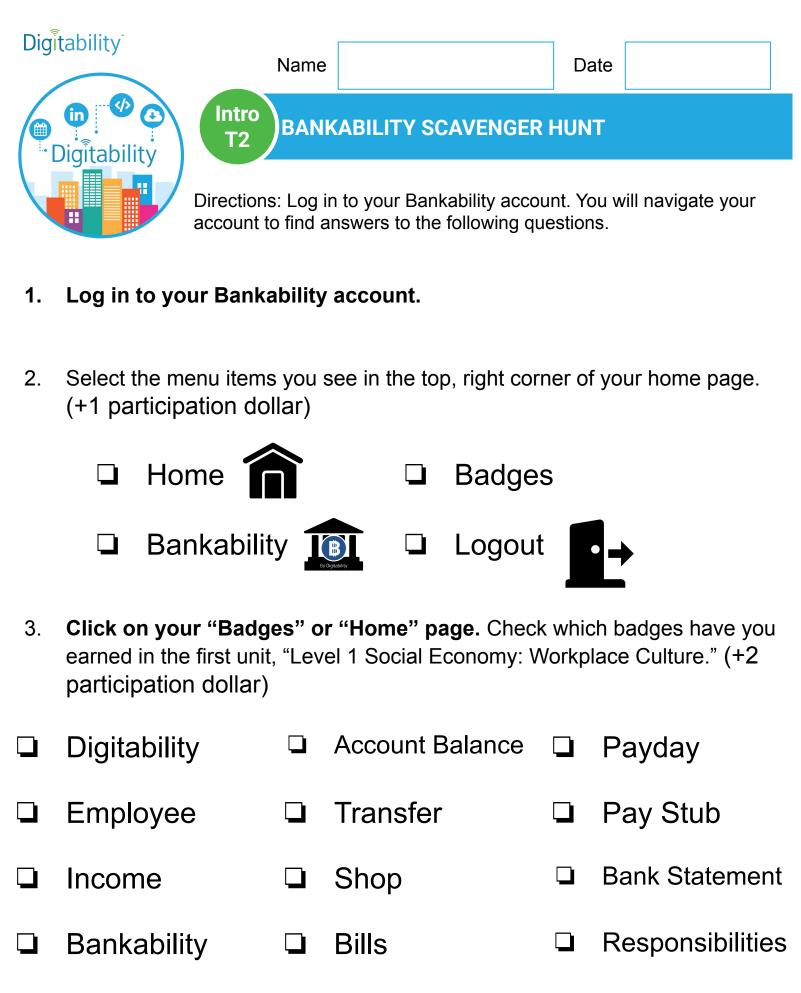


- 4. Click on your "Bankability" button in the top right corner.
- 5. How much money is in your accounts? (+2 participation dollar)

(checking account balance) (savings account balance)

6. Click on the "Pay Bills" button the left side menu. List the bills that your classroom has due each month. If your bills are not set up yet, use the "Bill" column to create a list of bills that you think many adults pay monthly. (+3 participation dollar)

Bill	Amount	Due Date	Pay




Bankability Master Badge



- 4. Click on your "Bankability" button in the top right corner.
- 5. How much money is in your accounts? (+2 participation dollar)

(checking account balance) (savings account balance)

6. Click on the "Pay Bills" button the left side menu. Check the bills that your classroom has due each month. If your bills are not set up yet, use the "Bill" column to create a list of bills that you think many adults pay monthly. (+3 participation dollar)



Name

Date



Intro BANKABILITY SCAVENGER HUNT

Directions: Log in to your Bankability account. You will navigate your account to find answers to the following questions.

- 1. Log in to your Bankability account.
- 2. Circle the menu items you see in the top, right corner of your home page. (+1 participation dollar)







3. Click on your "Badges" or "Home" page. Circle which badges have you earned in the first unit, "Level 1 Social Economy: Workplace Culture." (+2 participation dollar)

















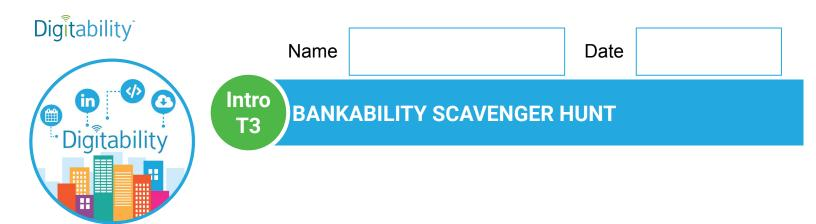













- 4. Click on your "Bankability" button in the top right corner.
- 5. Do you have money in your checking account? (+2 participation dollar)



6. Click on the "Pay Bills" button the left side menu. Circle the bills that your classroom has due each month. If your bills are not set up yet, circle the bills that you think many adults pay monthly. (+3participation dollar)







Rent Transportation