







UNIT 1: INTERNET BASICS LESSON 13: INTERNET BASICS MASTER BADGE

LESSON OVERVIEW

The Internet is a computer network that connects people across the world. You can visit a website to chat, share and search on the Internet. You know the parts of a website: home page, menu, links and buttons Take your time! Look at each web page carefully!

Time: ~25 minutes

OBJECTIVE

Student is able to identify basic Internet terminology.

PRINT PREPARATION

- 1. Print this unit's Dollar Tracker.
- 2. Review sequence of activities in lesson.
- 3. Identify which supplements you will use.
- 4. Print/Copy/Laminate materials that fit your students' needs.
- 5. Refer to your Level 1 Guide to read about effective practices.

ONLINE REVIEW

- 1. Sign into Digitability.com
- 2. Click **LESSONS** tab
- 3. Select Level 1 Internet Navigator
- 4. Select Unit 1
- 5. Select Lesson 13 Internet Basics Master Badge

WORKPLACE BEHAVIOR FOCUS FOR THIS UNIT



Using the Dollar Tracker, award dollars for participation. Identify students who have not earned, or are earning less, and give them opportunities in this lesson to participate and earn money. Dollars are given for participation, not for "correct" answers.









LESSON PLAN

WARM UP

1. Ask students to write down their three favorite badges they have unlocked together.

- 2. "For a participation dollar, someone tell me one of their favorite badges."
- +\$

3. Give immediate feedback and record Workplace Behavior earnings on the Dollar Earnings Tracker. [1.13.DollarTracker]



Use supplemental material Badge Board **1.BADGE**. See DIFFERENTIATION below to identify supplements needed for your students.



DIFFERENTIATION



- Writes down badge name or walks up to point to badge.
- T3 Uses Badge Board [1.BADGE] for this Unit.



"Marcus lists and shares his 3 favorite badges. Nice job participating and earning a dollar, Marcus. What did you like about it? Who else would like to share for a participation dollar?"

Award at least four participation dollars.







GUIDED WATCHING



1. Ask, "For a participation dollar, who can tell me the name of our next badge?"

Answer: Internet Basics Master Badge



2. Give immediate feedback and record Workplace Behavior earnings on the Dollar Earnings Tracker. [1.13.DollarTracker]



Use supplemental material Badge Board **1.BADGE**. See DIFFERENTIATION below to identify supplements needed for your students.



"Marcus answers website services.
Nice job participating and earning a dollar, Marcus. Who else would like to share for a participation dollar?"

Award at least four participation dollars.



DIFFERENTIATION

- Correct Verbal Response.
- T2 Writes down badge name or walks up to point to badge.
- Uses Badge Board [1.BADGE] for this Unit.



- 3. Bring students' attention to screen, "Let's watch this lesson. I know that [student's name] is actively watching because he has his eyes on the screen. When you hear the words "He has learned!" Give me a thumbs up and I'll add participate dollars."
- 4. Ask students to give a thumbs up every time they hear and/or see the words "Internet basics" in the video. Distribute **Thumbs Image Exchange cards** [1.13.THUMB]
- **(**
- 5. Play video.



-- Video Ends (Do not click activity Button yet) --







6. Give immediate feedback and record Workplace Behavior earnings on the Dollar Earnings Tracker. [1.13.DollarTracker]



Use supplemental material Thumbs Image Exchange cards **1.13**. **THUMB** to students. See DIFFERENTIATION below to identify supplements needed for your students.

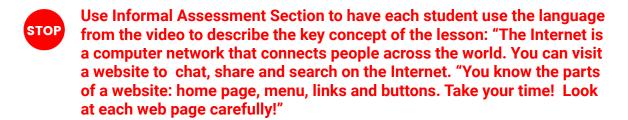
"I see students putting their thumbs up and pointing to thumb cards. Nice Job!"

Award at least four participation dollars.



DIFFERENTIATION

- Verbal response with examples of experience
- Verbal response or holds up **Thumbs Image Exchange** cards [1.13.THUMB] for potential vocabulary word or
- Holds up or points to **Thumbs Image Exchange cards**[1.13.THUMB] to hold up or point to potential vocabulary word or icon



Throughout the Informal Assessment section, you will prompt students until they use the language from the video to describe the key concept.

Once this is done, have every student in the class use their language to state the key concept.

INFORMAL ASSESSMENT (AFTER PLAYING VIDEO)



1. Ask, "For a participation dollar, what is the definition of the Internet?"









2. Ask, "For a participation dollar, when I visit a website, the first question I must ask myself is, 'What am I looking for?"



3. Ask, "For a participation dollar, tell me is a hyperlink underlined in blue and does it connect you to another website or webpage?"



Structure prompting to get students to come up with a definition using language from the video.

Key Concept: "The Internet is a computer network that connects people across the world. You can visit a website to chat, share and search on the Internet. You know the parts of a website: home page, menu, links and buttons Take you time! Look at each web page carefully!"

Optional: Write the term and your definition in notebooks after student

Give immediate feedback and record Workplace Behavior earnings on the Dollar Earnings Tracker. [1.13.DollarTracker]



"Marcus points to his YES/NO card. Nice job participating and earning a dollar Marcus. Who else would like to share for a participation dollar."



Use supplemental material YES/NO Image Exchange cards

1.IEC.Y/N to students. See DIFFERENTIATION below to identify supplements needed for your students.



Award at least four participation dollars.

- Verbal response with examples of experience
- Verbal response or holds up YES/NO Image Exchange cards [1.IEC.Y/N] for a rephrased question
- Holds up or points to YES/NO Image Exchange cards [1.IEC.Y/N] for a rephrased question







ASSESSMENT/EXIT SLIP: UNIT 2 GOAL SETTING

- 1. Students will complete the Internet Basics Master Badge Exit Ticket.
- 2. Student will staple the worksheet into their notebook.
- 3. Distribute Informal Assessment sheet for each student to complete.
- 4. Have students complete the Unit 2 Goal Setting worksheet to self-monitor their own progress in Digitability.



Use supplemental material Internet Basics Master Badge Exit Ticket 1.13.6 to students. See DIFFERENTIATION below to identify supplements needed for your students.



DIFFERENTIATION

- Students will complete Unit 2 Goals #1 [1.13.6.1]
- T2 Students will complete Unit 2 Goals #2 [1.13.6.2]
- T3 Students will complete Unit 2 Goals #3 [1.13.6.3]

IMMEDIATE FEEDBACK/NEXT STEPS

- 1. Students will complete Activity Video in their own accounts for independent practice/homework.
- Give immediate feedback and record Workplace Behavior earnings on the Dollar Earnings Tracker. [1.13.DollarTracker]



"Marcus works on completing Activity Video. Nice job staying on task and earning a dollar Marcus.







3. Check the student's score for their Unit 1: Internet Basics once they complete their master badge lesson in their student account using the **Progress Report** function under the Student tab on your facilitator account.



DIFFERENTIATION

- T1 Student completes Activity Video Independently
- T2 Student completes Activity Video Independently
- Student completes Activity Video Independently, but may use assistance with using the computer.
- 4. Read off Dollar Earnings Tracker and announce how many dollars each student earned during the lesson.
- 5. Students will fill in their dollar earnings from the lesson using their My Digitability Earnings sheet. Have students staple this sheet into their notebooks so they can use it for the entire unit.

END OF UNIT TASKS

- 1. Play games! These games are designed to reinforce knowledge and develop socialization and communication skills. The Digitability™ Game section includes a variety of games that can be played with students including Bing. What am I?, Matching, Make a Website.
- 2. Have Students complete the Show What You Know Assessments Independently.
- 3. Administer the Unit 2 Pre-assessment.





WRAP UP MESSAGE

1. Have class say the key concepts together.

Key Concept: "The Internet is a computer network that connects people across the world. You can visit a website to chat, share and search on the Internet. You know the parts of a website home page, menu, links, and buttons Take you time! Look at each web page carefully!"

2. "Now we know a website is a place you visit on the Internet that can have text, photos, videos, and you can use it in a sentence. Whenever you use the word Internet correctly, and at appropriate times (on-topic), you will earn a dollar."









UNIT 1: INTERNET BASICS

SHOW WHAT YOU KNOW

STAGE GOAL

Student is able to develop conceptual knowledge and comprehension of using the Internet as measured by the unit objectives below.

OBJECTIVE

Student will be able to identify basic Internet terminology in a paragraph using the TAG writing strategy as measured by Digitability's Unit 1: Show What You Know rubric.

Student will be able to count denominations of money in their equivalent amounts in order to add up the total sum of money earned as measured by Digitability's Unit 1: Show What You Know rubric.

WORK SMARTER, NOT HARDER

Domains: Reading Comprehension, Writing, Math Ability, Money Skills

INCLUDED RESOURCES:

- TAG mini-lesson
- Differentiated writing probes
- Differentiated conceptual math probes
- Differentiated rubrics
- Paychecks



EXPLANATION FOR WRITING AND MATH PROBES

Now that students are able to identify basic Internet vocabulary, you can use this activity to address other personalized, educational goals.

Students are given writing probes based on ability and tiered levels. Students complete a writing prompt and math probe based on vocabulary used. Use Digitability Paychecks to positively reward students for the dollars earned in the math probe.

This activity assesses your student' comprehension of Unit 1 through reading comprehension, writing and math ability and money skills.









TAG

SHOW WHAT YOU KNOW



The Internet is



a computer network that connects people across the world.



For example, you can access the same website from your house or from your classroom.











SHOW WHAT YOU KNOW

DIRECTIONS

PART ONE

Whole group mini-lesson on the TAG writing strategy for 10-15 mins.

INTRODUCTION AND SAMPLE SCRIPT



TEACHER

Write TAG on the board.

"TAG is a writing strategy to make sure we can create a topic sentence to answer a writing a prompt with a clear and full message."

TEACHER

Point to the T on the board.

"The T stands for, 'Turn the question into a topic sentence."

Write "Turn the question into a topic sentence" next to the T.

TEACHER

Point to the A on the board.

"The A stands for, 'Answer the questions.""

Write "Answer the questions" on the board.







TEACHER

Point to the G on the board.

"The G stands for, 'Give 1-3 examples to support your answer.""

Write "Give 1-3 examples to support your answer" next to the G.

TAG PRACTICE

TEACHER

"Let's practice the TAG strategy with this question: what is the Internet?"

Write "What is the Internet?" on the board.

TEACHER

"The first thing we must do to use the TAG writing strategy is to turn the question into a topic sentence."

Point to the T on the board for visual reinforcement

"So, I start by writing"The Internet is..."

Write "The Internet is"

TEACHER

"Now, we must answer the question."

Point to the A on the board.

"Who can tell me what is the Internet?"

STUDENT

Possible answer: a computer network that connects people across the world. This means that people all over the world can view and interact with the same websites and each other.

Possible redirections:

- Network: "Close! But a network is a part of the Internet."
- Website: "Close! But a network is a part of the Internet."

STUDENT

- Turn and talk
- Student[s] point to the Internet definition on the classroom/student word wall.
- Play video for Unit 1: Internet Master Badge





TEACHER

"Finally, we need to give 1-3 examples to support our answer."

Point to the G on the board.

"Who can give me an example to prove my answer that the Internet is a computer network that connects people across the world?"

STUDENT

Possible answer:

- 1. You can access the same website from your house or from your classroom.
- 2. People from a different city, state or country can view the same website from any computer.

Possible redirections:

- Video games: "Yes, you can play video games on the Internet, but that's a web services on the Internet."
- YouTube: "Yes, you can watch YouTube on the Internet, but that's a website on the Internet."

Possible differentiated responses:

- Turn, talk, and post-it (partners discuss examples and one partner writes the examples down and one partner writes 1 example down on a post-it: note mixed ability partners ideal for this response)
- YouTube: "Yes, you can watch YouTube on the Internet, but that's a website on the Internet."

VOCABULARY CONNECTIONS

TEACHER

"Let's go back and underline our vocabulary words from Unit 1. Remember, use the word wall to help you find our vocabulary words for Unit 1."

STUDENT

Possible answer: Unit 1 vocabulary: Internet, chat, share, search, webpage, website, homepage, menu bar, careful, icons, buttons hyperlinks, field, web services

Possible redirections:

- Student[s] underlines words on the board
- Student[s] points to corresponding words on the word wall



DOLLAR EARNINGS TRACKER

1.13.DOLLAR

DIRECTIONS: Print this Dollar Tracker and attach it to a clipboard or put it in a file that is easily accessible to you, each time you use Digitability, update you students for Unit 1: Internet Basics on this sheet.


| y's | | | | | | | |
|--|--------------|--|--|--|--|--|--|
| NOSSAN | = | | | | | | |
| 10 10 10 10 10 10 10 10 10 10 10 10 10 1 | \equiv | | | | | | |
| Nossala | $\not\equiv$ | | | | | | |
| ON NOSSALA | | | | | | | |
| ·6NOSSA | = | | | | | | |
| ·* NOSNOS, | | | | | | | |
| · Nossa | = | | | | | | |
| · SNOW SSAN | | | | | | | |
| SNOSS NO | ¥ | | | | | | |
| NOSSIN | = | | | | | | |
| · * * / 50 | _ | | | | | | |
| 105 PY 30 PY | \equiv | | | | | | |
| ************************************** | # | | | | | | |
| STUDENT NAME | Franklin M. | | | | | | |






































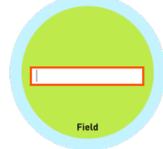























1.13



We can identify basic Internet terminology!



DIFFERENTIATION

Choose to cut out the badge and definition or only the badge for your classroom word wall











| Name: | | |
|-------|--|--|
| Date: | | |

DIRECTIONS:

Use this worksheet to check your progress in Digitability's Unit 1: Internet Basics.

| BADGES | CIRCLE THE WORD "YES" WHEN YOU UNLOCK A BADGE IN YOUR ACCOUNT | IF YOU CIRCLED "YES", GIVE YOURSELF 1 POINT AND FIND THE SUM OF YOUR TOTAL POINTS. |
|----------------------|---|--|
| Internet | YES | + |
| Chat, Share & Search | YES | + |
| Website | YES | + |
| Web page | YES | + |
| Homepage | YES | + |
| Menu | YES | + |
| Careful | YES | + |
| Icons | YES | + |
| Buttons | YES | + |
| Hyperlink | YES | + |
| Field | YES | + |
| Web Services | YES | + |

TOTAL BADGES EARNED:





| MASTER BADGE | CIRCLE THE WORD "YES" WHEN YOU UNLOCK THE MASTER BADGE IN YOUR ACCOUNT | IF YOU CIRCLED "YES", GIVE YOURSELF 1 POINT AND FIND THE SUM OF YOUR TOTAL POINTS. | | | | |
|-----------------------------|--|--|--|--|--|--|
| Unit 1: Internet Basics | YES | + | | | | |
| TOTAL MASTER BADGES EARNED: | | | | | | |

ADD IT UP!

| TOTAL BADGES: | + |
|----------------------|---|
| TOTAL MASTER BADGES: | + |
| TOTAL: | |











| Name: | | |
|-------|--|--|
| Date: | | |

DIRECTIONS:

Circle one goal for Unit 2 based on the total # of **BADGES** & **MASTER BADGES** sum from Part 1.

| YOUR TOTAL # | UNIT 2 GOAL |
|--------------|--|
| 13 | I will continue to consistently use Digitability and complete all of my lessons and unlock all of my badges for Unit 2. |
| 12 | I will check my account on Monday of every week to make sure that I am completing all of my lessons and unblocking all of my badges for Unit 2. |
| 5-11 | I will check my account on Mondays and Wednesdays of every week to make sure that I am completing all of my lessons and unlocking all of my badges for Unit 2. |
| 0-4 | I will check my account every night of the week for homework to make sure that I am completing all of my lessons and unlocking all of my badges for Unit 2. |









| Name: | | |
|-------|--|--|
| Date: | | |
| | | |

DIRECTIONS:

Use this worksheet to check your progress in Digitability's Unit 1: Internet Basics

| BADGE | CIRCLE THE $$ IF YOU UNLOCKED THE BADGE OR MASTER BADGE |
|-----------------------|--|
| Internet | √ |
| Chat Share Search | √ |
| Website | √ |





















| Name: | | |
|-------|--|--|
| Date: | | |

Choose a writing prompt to answer using the TAG writing strategy:

- What can you do on the Internet?
- What can you find on a website?
- How can you navigate a website?

| WORD BANK | | | | | | | | |
|--------------------------|---|---|--|--|--|--|-------------------------------------|--|
| Internet (\$1) search | - | _ | | | | | \$1) icon (\$1) web services (\$ | |
| | | | | | | | | |
| | | | | | | | | |
| | | | | | | | | |
| | | | | | | | | |
| | | | | | | | | |
| | | | | | | | | |











| Name: | | |
|-------|--|--|
| Date: | | |

| WORD USED: | AMOUNT FOR USING THE WORD CORRECTLY: | FIND THE SUM OF EACH WORD USED CORRECTLY: |
|-------------|--------------------------------------|---|
| Internet | \$1 | + |
| web page | \$1 | + |
| website | \$1 | + |
| homepage | \$1 | + |
| menu bar | \$1 | + |
| icon | \$1 | + |
| share | \$1 | + |
| chat | \$1 | + |
| search | \$1 | + |
| button | \$2 | + |
| hyperlink | \$2 | + |
| field | \$4 | + |
| webservices | \$4 | + |

DOLLARS EARNED: \$_____



LVL 1 UNIT 1: INTERNET BASICS LESSON 13: INTERNET BASICS MASTER BADGE





Name:



| | ADVANCED 4 POINTS | PROFICIENT 3 POINTS | BASIC 2 POINTS | BELOW BASIC 1 POINT |
|---|---|--|---|---|
| T & A: Turn Question into a Topic Sentence and Answer Question (4/4) | Topic sentence clear, correctly placed and correctly answered. Nice Job! | Topic sentence is either unclear or incorrectly placed but has a correct answer. Next Steps: For homework, you will rethink and rewrite your topic sentence. | Topic sentence is unclear but is correctly placed and has a correct answer. Next Steps: For homework, you will rethink and rewrite your topic sentence. | Topic sentence is unclear, incorrectly placed and did not have an accurate answer. Next Steps: For homework, you will rethink and rewrite your topic sentence. |
| G: Give Supporting Examples (4/4) | Paragraph(s) has/have three or more supporting example sentences that relate back to the topic sentence. Nice Job! | Paragraph(s) has/have two supporting detail sentences that relate back to the topic sentence. Next Steps: For homework, you will compose three supporting example sentences that relate back to the topic sentence. | Paragraph(s) has/have one supporting example sentence that relates back to the topic sentence. Next Steps: For homework, you will compose three supporting example sentences that relate back to the topic sentence. | Paragraph(s) has/have no supporting example sentences that relate back to the topic sentence Next Steps: For homework, you will compose three supporting example sentences that relate back to the topic sentence. |
| Legibility (4/4) | Legible handwriting, typing, or printing. Nice Job! | Writing is legible in most places. Next Steps: For homework, you will either rewrite or type up your paragraph(s) so that they are completely legible. | Writing is legible in some places. Next Steps: For homework, you will either rewrite or type up your paragraph(s) so that they are completely legible. | Writing is not legible. Next Steps: For homework, you will either rewrite or type up your paragraph(s) so that they are completely legible. |
| Mechanics (4/4) | Paragraph(s) has/have no errors in punctuation, capitalization and spelling. Nice Job! | Paragraph(s) has/have 1-2 punctuation, capitalization and/ or spelling errors. Next Steps: For homework, you will correct all errors. | Paragraph(s) has/have 3-5 punctuation, capitalization and/ or spelling errors. Next Steps: For homework, you will correct all errors. | Paragraph(s) has/have 6+ punctuation, capitalization and/ or spelling errors. Next Steps: For homework, you will correct all errors. |







| | ADVANCED 4 POINTS | PROFICIENT 3 POINTS | BASIC 2 POINTS | BELOW BASIC 1 POINT |
|---------------------------|--|--|--|--|
| Creativity/Style (4/4) | Makes Writing descriptive by using 5-10 adverbs, adjectives and/or prepositional phrases appropriately in each paragraph ALL of the time. Nice Job! | Makes Writing descriptive by using 5-10 adverbs, adjectives and/or prepositional phrases appropriately in each paragraph MOST of the time. Next Steps: For homework, you will rewrite your paragraph(s) with 5-10 adverbs, adjectives and/or prepositional phrases appropriately. | Makes Writing descriptive by using 5-10 adverbs, adjectives and/or prepositional phrases appropriately in each paragraph SOME of the time. Next Steps: For homework, you will rewrite your paragraph(s) with 5-10 adverbs, adjectives and/or prepositional phrases appropriately. | Does not use adverbs, adjectives and/or prepositional phrases to make writing descriptive. Next Steps: For homework, you will rewrite your paragraph(s) with 5-10 adverbs, adjectives and/or prepositional phrases appropriately. |
| | | | | |

WRITING PROBE

STUDENT SCORED ___ / 20 POINTS ON THEIR WRITING PROBE RUBRIC

WITH _____% ACCURACY.

MATH PROBE
STUDENT CALCULATED ___ / 13 VOCABULARY TERMS

WITH _____% ACCURACY.











| Name: | |
|-------|--|
| Date: | |

| WORD BANK | | | | |
|-----------------|-----------------|----------------|---------------|----------------|
| hyperlink (\$1) | icons (\$1) | search (\$1) | website (\$1) | internet (\$1) |
| | Web pages (\$1) | homepage (\$1) | chat (\$1) | |

| The Internet can be used to do ma | any things. The 1) $_{}$ | is a computer |
|-------------------------------------|--------------------------|-------------------------------|
| network that connects people all | over the world. This m | eans that people all over the |
| world can view and interact with t | the same 2) | and each other. On |
| thing that you can do on the Inter | net is to explore webs | ites. When you first access a |
| website, you will be on the 3) | , or the website | s first page. The homepage |
| is a 4)that look | s different but is a pa | rt of a website. There are |
| 5), or pictures t | that stand for someth | ing else on the website that |
| you can click on to see photos, vid | leos and more. You ca | an even click on blue, under- |
| lined text called a 6) | that will connect | you to different websites. |
| You can also use different web sei | rvices to watch videos | , post photos, and much, |
| much more. Finally, you can use tl | he Internet to 7) | with friends, share |
| photos and videos, and 8) | and learn about | anything you want. |









Name:



| Date: | | |
|-----------------|--|-----------------------------------|
| WORD USED: | IF YOU GOT IT CORRECT, CIRCLE THE DOLLAR AMOUNT: | IF YOU GOT IT CORRECT, ADD IT UP: |
| Internet (\$1) | THE INTERIOR OF ALLERIAN STREET, | + |
| web page (\$1) | THE INTERNSOR MEHREN 2 D STOTUSES 2 DATE OF THE STOTUS O | + |
| homepage (\$1) | THE ENTER STATES OF AMERICA. STATES OF THE STATES OF AMERICA. STATES OF THE STATES O | + |
| website (\$2) | THE DITIES STEED WHITES, THE PROPERTY OF THE P | + |
| icon (\$2) | THE INTERNSTATISOR MARINES 1 INTERNSTATISOR MARINES 1 INTERNSTATISOR MARINES 1 INTERNSTATISOR MARINES 1 INTERNSTATISOR MARINES 2 INTERNSTATISOR MARINES 2 INTERNSTATISOR MARINES 1 INTERNSTATISOR MARINES 2 INTERNSTATISOR | + |
| hyperlink (\$4) | THE ENTERSECTION MEDITION AND ADDRESS OF MEDITION AND | + |
| chat (\$4) | THE INTERIOR NAME OF AMERICA TO PROPERTY OF A STATE | + |
| share (\$5) | THE CANADA AND THE CA | + |

DOLLARS EARNED: \$_____











| Name: | | |
|-------|--|--|
| Date: | | |

The Internet can be used to do many things. The (1. website/Internet) is a computer network that connects people all over the world. This means that people all over the world can view and interact with the same (2. websites/search) and each other. One thing that you can do on the Internet is to explore websites. When you first access a website, you will be on the (3. Internet/homepage), or the website's first page. The homepage is a (4. icon/webpage) that looks different but is a part of website. There are (5. icons/websites) or pictures that stand for something else on the website that you can click on to see photos, videos and more. You can even click on blue, underlined text called a (6. web pages/hyperlink) that will connect you to different websites. You can also use different web services to send mail, listen to music and even hold things like your photos so you can share them with others. Finally, you can use the Internet to (7. chat/share) with friends, share photos and videos, and (8. search/share) and learn about anything you want.











Name: _____

| Date: | |
|-----------------|--|
| WORD USED: | IF YOU GOT IT CORRECT, CIRCLE THE DOLLAR AMOUNT: |
| Internet (\$1) | THE ENTER SEATES OF AMERICA 2 PROPERTY OF THE |
| web page (\$1) | THE LATER SEATES OF AMERICA 2 DESTROYS C 3 DESTROYS C 4 DESTROYS C 5 |
| homepage (\$1) | PURINTED STATES OF AMERICA 2 |
| website (\$2) | THE CAUTHAN STATE OF THE CAUTHAN AND AN ADDRESS OF THE CAUTHAN ADDRE |
| icon (\$2) | THE EXPENSE OF MARIES A 2 O |
| hyperlink (\$4) | THE CHIPMEN STATE OF A |
| chat (\$4) | THE EXPLICATION OF A PROPERTY OF A PROPERT |
| share (\$5) | THE STATE OF THE S |

DOLLARS EARNED: \$_____











Name:

| SHOW WHAT YOU KNOW | ASSIGNMENT SCORE | DOLLARS EARNED | PARENT SIGNATURE |
|--|------------------|----------------|------------------|
| Unit 1 Objective | Date: | Date: | Date: |
| Student is able to identify basic Internet terminology. | Score:% | \$ | x |
| Unit 2 Objective | Date: | Date: | Date: |
| Student is able to operate basic elements of a browser. | Score:% | \$ | x |
| Unit 3 Objective | Date: | Date: | Date: |
| Student is able to recognize elements of a search. | Score:% | \$ | x |
| Unit 4 Objective | Date: | Date: | Date: |
| Student is able to identify basic Internet terminology. | Score:% | \$ | x |
| Unit 5 Objective | Date: | Date: | Date: |
| Student is able to distinguish appropriate online sharing behaviors. | Score:% | \$ | x |
| Unit 6 Objective | Date: | Date: | Date: |
| Student is able to describe methods for communicating online. | Score:% | \$ | x |
| Unit 7 Objective | Date: | Date: | Date: |
| Student is able to recognize the function of various Google Internet applications. | Score:% | \$ | x |
| Unit 8 Objective | Date: | Date: | Date: |
| Student is able to identify popular Internet icons. | Score:% | \$ | x |
| TOTAL | % | \$ | /8 SIGNATURES |







| Digitability | DATE |
|--|---------|
| PAY TO THE ORDER OF | J.\$ |
| | DOLLARS |
| мемо | |
| XOXOXOXOXOXOXXXXXXXXXXXXXXXXXXXXXXXXXX | |

| Digital | oility | DATE |
|------------------------|--|---------|
| PAY TO THE ORDER OF | \$ \$ \$ \$ \$ \$ \$ \$ \$ \$ \$ \$ \$ \$ \$ \$ \$ \$ \$ | DOLLARS |
| | | DOLLARS |
| МЕМО | | |











| STUDENT NAME | TIER | DATE: UNIT 1 WRITING PROBE SCORE | DATE: UNIT 1 MATH PROBE SCORE |
|--------------|------|----------------------------------|-------------------------------------|
| Franklin M. | 1 | 19/20 or 95% | 80% |
| Winnie G. | 2 | 5/8 or 63% | 75% |
| Barkley P. | 3 | 6/8 or 75% | 95% |
| | | | |
| | | | |
| | | | |
| | | | |
| | | | |
| | | | |
| | | | |
| | | | |
| | | | |
| | | | |
| | | | |







UNIT#

| | | ONT | T | | | | | | | |
|--------------|------|-----|----------|-----|-----|------|------|-----|------|---------|
| STUDENT NAME | TIER | 1 | 2 | 3 | 4 | 5 | 6 | 7 | 8 | AVERAGE |
| Franklin M. | 1 | 92% | 92% | 75% | 80% | 100% | 100% | 60% | 100% | 87% |
| | | | | | | | | | | |
| | | | | | | | | | | |
| | | | | | | | | | | |
| | | | | | | | | | | |
| | | | | | | | | | | |
| | | | | | | | | | | |
| | | | | | | | | | | |
| | | | | | | | | | | |
| | | | | | | | | | | |
| | | | | | | | | | | |
| | | | | | | | | | | |
| | | | | | | | | | | |
| | | | | | | | | | | |
| | | | | | | | | | | |







UNIT#

| STUDENT NAME | TIER | 1 | 2 | 3 | 4 | 5 | 6 | 7 | 8 | AVERAGE |
|--------------|------|-----|-----|-----|-----|------|------|-----|------|---------|
| Franklin M. | 1 | 92% | 92% | 75% | 80% | 100% | 100% | 60% | 100% | 87% |
| | | | | | | | | | | |
| | | | | | | | | | | |
| | | | | | | | | | | |
| | | | | | | | | | | |
| | | | | | | | | | | |
| | | | | | | | | | | |
| | | | | | | | | | | |
| | | | | | | | | | | |
| | | | | | | | | | | |
| | | | | | | | | | | |
| | | | | | | | | | | |
| | | | | | | | | | | |
| | | | | | | | | | | |
| | | | | | | | | | | |











DOLLAR EARNINGS TRACKER

LEVEL 1: INTERNET NAVIGATOR

| STUDENT NAME: | FRANKLIN M. | | | | | | |
|--|-------------------------------------|-----------------------|-----------------------|-----------------------|-----------------------|-----------------------|-----------------------|
| Unit 1 Objective | | | | | | | |
| Student is able to identify basic Internet terminology. | 75% \$15 Signature? ✓ | % \$ Signature? | % \$ Signature? | % \$ Signature? | % \$ Signature? | % \$ Signature? | % \$ Signature? |
| Date: | Signature: V | Signature: | Signature: | Signature: | Signature: | Signature: | Signature: |
| Unit 2 Objective | | | | | | | |
| Student is able to operate basic elements of a browser. | 100% \$20 Signature? √ | % \$ Signature? | % \$ Signature? | % \$ Signature? | % \$ Signature? | % \$ Signature? | % \$ Signature? |
| Date: | 5.6.1444.61 | 3.8.1444.61 | 3.8 | 3.8 | 3.8 | 3.8 | 3.8 |
| Unit 3 Objective | | | | | | | |
| Student is able to recognize elements of a search. | 50% \$10 Signature? √ | % \$ Signature? | % \$ Signature? | % \$ Signature? | % \$ Signature? | % \$ Signature? | % \$ Signature? |
| Date: | | | | | | | |
| Unit 4 Objective Student is able to identify basic Internet terminology. Date: | 100% \$20 Signature? √ | % \$ Signature? | % \$ Signature? | % \$ Signature? | % \$ Signature? | % \$ Signature? | % \$ Signature? |
| Unit 5 Objective | | | | | | | |
| Student is able to distinguish appropriate online sharing behaviors. | 100% \$20 Signature? ✓ | % \$ Signature? | % \$ Signature? | % \$ Signature? | % \$ Signature? | % \$ Signature? | % \$ Signature? |
| Date: | | | | | | | |
| Unit 6 Objective | | | | | | | |
| Student is able to describe methods for communicating online. | 100% \$20 Signature? √ | % \$ Signature? | % \$ Signature? | % \$ Signature? | % \$ Signature? | % \$ Signature? | % \$ Signature? |
| Date: | | | | | | | |
| Unit 7 Objective | | | | | | | |
| Student is able to recognize the function of various Google Internet applications. | 100% \$20 Signature? √ | % \$ Signature? | % \$ Signature? | % \$ Signature? | % \$ Signature? | % \$ Signature? | % \$ Signature? |
| Date: | | | | | | | |
| Unit 8 Objective | 4000 | | | 21 | 0.4 | | |
| Student is able to identify popular Internet icons. | 100% \$20 Signature? ✓ | % \$ Signature? | % \$ Signature? | % \$ Signature? | % \$ Signature? | % \$ Signature? | % \$ Signature? |
| Date: | 0 | 0 1 2 2 | 0 - 13. 5. | 0 1 121 21 | 0 1 1 1 1 1 | 0 1.5.2. | 0 |







Bingo!

Objective Students are able to identify basic internet terminology.

Differentiated Activity

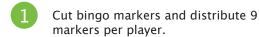


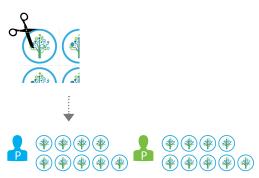


Materials

10 Bingo boards, 96 Bingo markers, 12 Bingo Clue Cards, Scissors, a box or a bowl

Activity Description





One person should be assigned as the Bingo Host. The Bingo Host will pull out one card and read the clue.



Players can decide how to win, ie. three in a row, or an L shape or a square.

Cut clue cards and fold. Place clue cards into a bowl or box.



Players will check their bingo card to see if they have the vocabulary word that matches the description. If they have a match, the learner can cover it with a bingo marker.







Consider laminating materials and using velcro.



Please refer to your supplemental guide for support on reinforcement and prompting.







Units 1. Internet Basic Vocabulary









Units 1. Internet Basic Vocabulary










Units 1. Internet Basic Vocabulary










Units 1. Internet Basic Vocabulary









Units 1. Internet Basic Vocabulary









Units 1. Internet Basic Vocabulary









Units 1. Internet Basic Vocabulary










Units 1. Internet Basic Vocabulary









Units 1. Internet Basic Vocabulary












Units 1. Internet Basic Vocabulary



Units 1. Internet Basic Vocabulary_Bingo Markers 1



Units 1. Internet Basic Vocabulary_Bingo Markers 2



Units 1. Internet Basic Vocabulary_Bingo Clue Cards 1

Units 1. Internet Basic Vocabulary

Bingo!_Clue Card

Clue: It can connect people from all over the world.

Answer: The Internet



Units 1. Internet Basic Vocabulary

Bingo!_Clue Card

Clue: It is a place on the Internet that you visit, and It has photos, text and videos and you visit it on the Internet.

Answer: Website



Units 1. Internet Basic Vocabulary

Bingo!_Clue Card

Clue: It can do at least 3 things on the Internet. When you use it you can talk with others and view pictures and find lots of information.

Answer: Chat, share, and search



Units 1. Internet Basic Vocabulary

Bingo!_Clue Card

Clue: It is a part of a Website and you can view videos, photos

and text.

Answer: Webpage



Units 1. Internet Basic Vocabulary_Bingo Clue Cards 2

Units 1. Internet Basic Vocabulary

Bingo!_Clue Card

Clue: You will see it on a website and it is the very first page.

Answer: Homepage.



Units 1. Internet Basic Vocabulary

Bingo!_Clue Card

Clue: Safety is its first priority and everytime you click on a webpage you must be very cautious.

Answer: Careful.



Units 1. Internet Basic Vocabulary

Bingol_Clue Card

Clue: When you look on a webpage, it's the words that help you find things.

Answer: Menu Bar.



Units 1. Internet Basic Vocabulary

Bingol_Clue Card

Clue: It is the picture that stands for something else.

Answer: Icon.









Make a Webpage

Objective Students are able to identify basic internet terminology.

Differentiated Activity















Materials

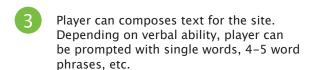
"Let's make a website!" sheet, Images / photos

Activity Description

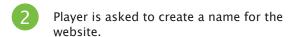


Player is given the worksheet "Let's Make a Website!" Player is asked to think about the type of website they want to create.





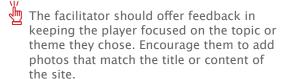






Player can draw or cut and paste photos they would want to see on their webpage.







Please refer to your supplemental guide for support on reinfrocement and prompting.

| | |
|--|------|
| | |
| | X |
| | |
| | |
| | |
| | |
| | |
| | |
| | |
| | |
| | |
| | |
| | |
| | |
| | |
| | |
| | |
| | |
| | |
| | |
| | |
| | |
| | |
| | |
| | |
| | |
| | |
| | |
| | |
| | |

Units 1. Internet Basic Vocabulary_Let's Make a Website!







Matching!

Objective Students are able to identify basic internet terminology.

Differentiated Activity













Materials

Vocabulary Word Cards (2), Picture Exchange Cards (3), scissors

Activity Description

Player sits down at table. Player is presented with a single vocabulary word.



Website

Facilitator places three images in front of the player.



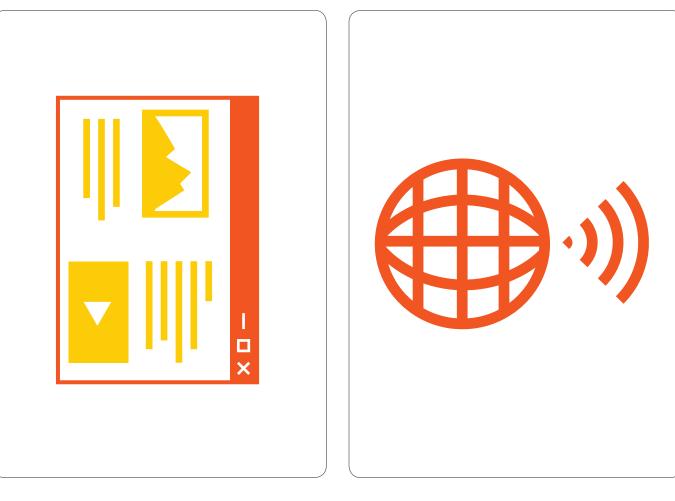
Player must choose the picture that matches the vocabulary word.

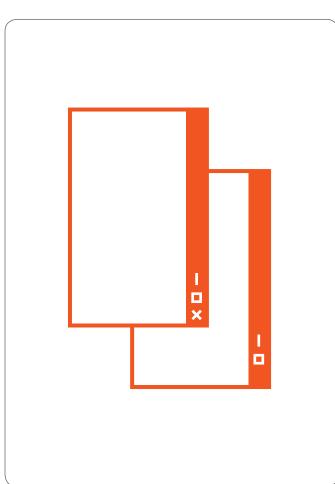



If player chooses correctly, player received reinforcment. If the player chooses incorrectly facilitator provides a prompt. This process is repeated based on learning objectives.

Please refer to your supplemental guide for support on reinfrocement and prompting.

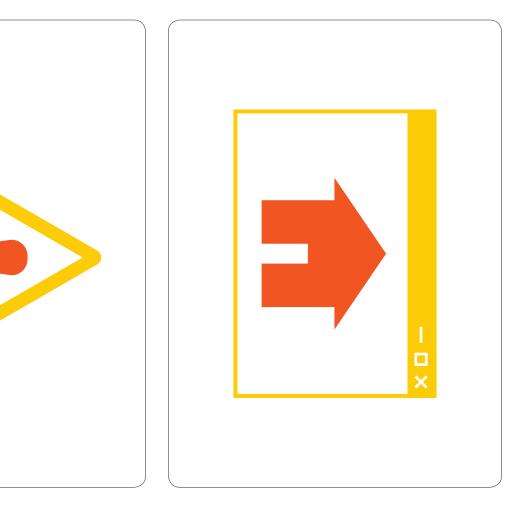
Units 1. Internet Basic Vocabulary_Picture Exchange Cards 1

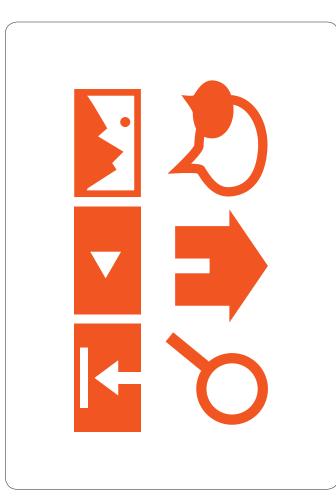







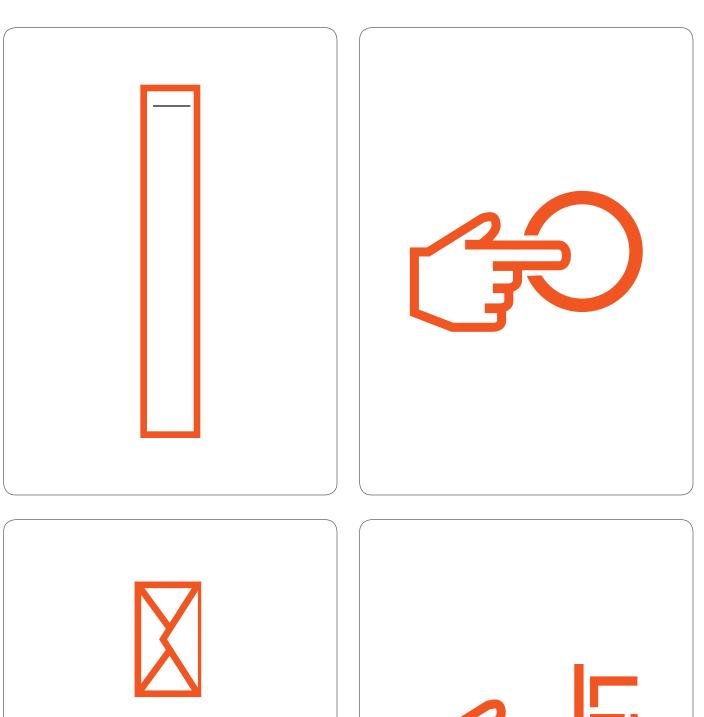
Units 1. Internet Basic Vocabulary_Picture Exchange Cards 2









Units 1. Internet Basic Vocabulary_Picture Exchange Cards 3







Internet

Chat.Share.Search

Website

Webpage

Homepage

Menu

Careful

Icons

Buttons

Hyperlinks

Field

Webservice







What am I?

Objective Students are able to identify basic internet terminology.

Differentiated Activity





Materials

What am I Clue Cards (3), What am I Badges (3), Scissors, A bowl or box

Activity Description

1 Each player is given a lesson badge.



Each members of the audience gives on guess.



When a member of the audience guesses correctly, it is their turn to present to the audience and offer clues.



A player is called up in front of the group of players. The player does not read the word on his badge, but instead offer one clue to the audience and then asks, "What am I?"



If no one guesses the lesson badge, the player will give another clue. This repeats until the lesson badge is guessed.



If the student is struggling to provide clues, you an provide the What am I Clue Card that matches their badge.

Please refer to your supplemental guide for support on reinfrocement and prompting.

Units 1. Internet Basic Vocabulary

What am I?_Clue Card

Clue:

- I am a computer network that connects people all over the world.
- I can be viewed from a house, classroom, city, state I can interact and view with same website with people across the world. What am I?

Answer: I am the internet.



Units 1. Internet Basic Vocabulary

What am I?_Clue Card

Clue: I am a place you visit on the internet.

- I have text.
- I have photos and videos and more. What am I?
- Answer: I am a Website.



Units 1. Internet Basic Vocabulary

What am I?_Clue Card

- Clue:
- I can discover things.I can talk and exchange ideas.
- I can view pictures. What am I?

Answer: I am chat, share, and search.



Units 1. Internet Basic Vocabulary

What am I?_Clue Card

- Clue: I am a part of website.
- I have text, videos and photos on me. I am on each website. What am I?

Answer: I am a Webpage.



Units 1. Internet Basic Vocabulary

What am I?_Clue Card

Clue: • Every website has One of me.

I am the first page on the website.

You click on me to visit a website's page.

What am I?

Answer: I am a Homepage.



Units 1. Internet Basic Vocabulary

What am I?_Clue Card

Clue: • Every Time you visit a website you must look at everything before clicking.

Always ask yourself--What am I looking for?

 It is important to take your time before clicking because you must be _____. What am I?

Answer: I am Careful.



Units 1. Internet Basic Vocabulary

What am I?_Clue Card

Clue: • I am located at top or side of each webpage.

My words help you visit webpages on a website.

My words help you know what is on each webpage.

What am I?

Answer: I am a Menu Bar.



Units 1. Internet Basic Vocabulary

What am I?_Clue Card

Clue: • I am a picture that stands for something else.

There are many different pictures of me.

There is a video, chat, and search picture of me.

What am I?

Answer: I am an Icon.



Units 1. Internet Basic Vocabulary

What am I?_Clue Card

Clue:

- I am an Icon with another name.When you click on me something will happen.
- I am a picture just like the icon but have another name. What am I?

Answer: I am a Button.



Units 1. Internet Basic Vocabulary

What am I?_Clue Card

Clue:

- I am on a webpage. I'm a white box that you type words in.
- You have to type word/s inside my white box. What am I?

Answer: I am a field



Units 1. Internet Basic Vocabulary

What am I?_Clue Card

Clue:

- I am a word or group of words.When you click on me I will connect you to another webpage.
- I am blue and underlined. What am I?

Answer: I am a hyperlink.



Units 1. Internet Basic Vocabulary

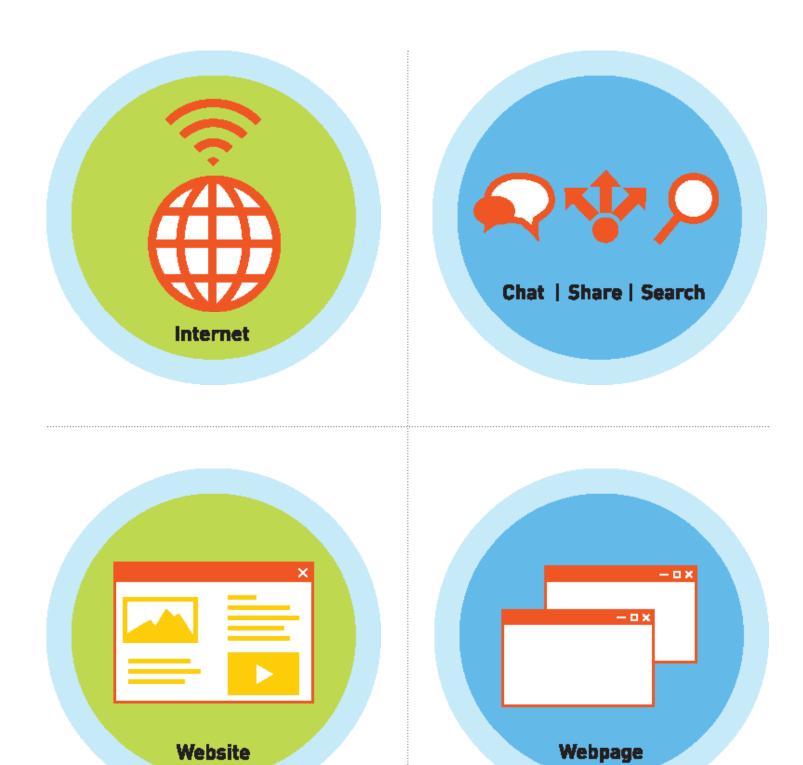
What am I?_Clue Card

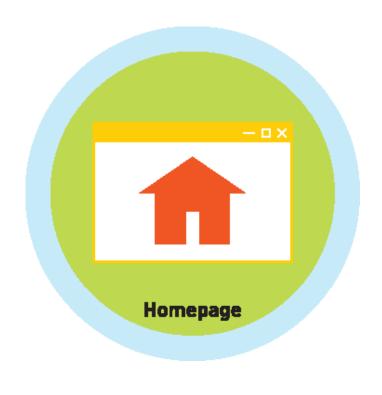
Clue:


- I can help you with many tasks.
 You can use me to help you send email.
 You can use me to help you listen to music and lots more. What am I?

Answer: I am a Webservice.



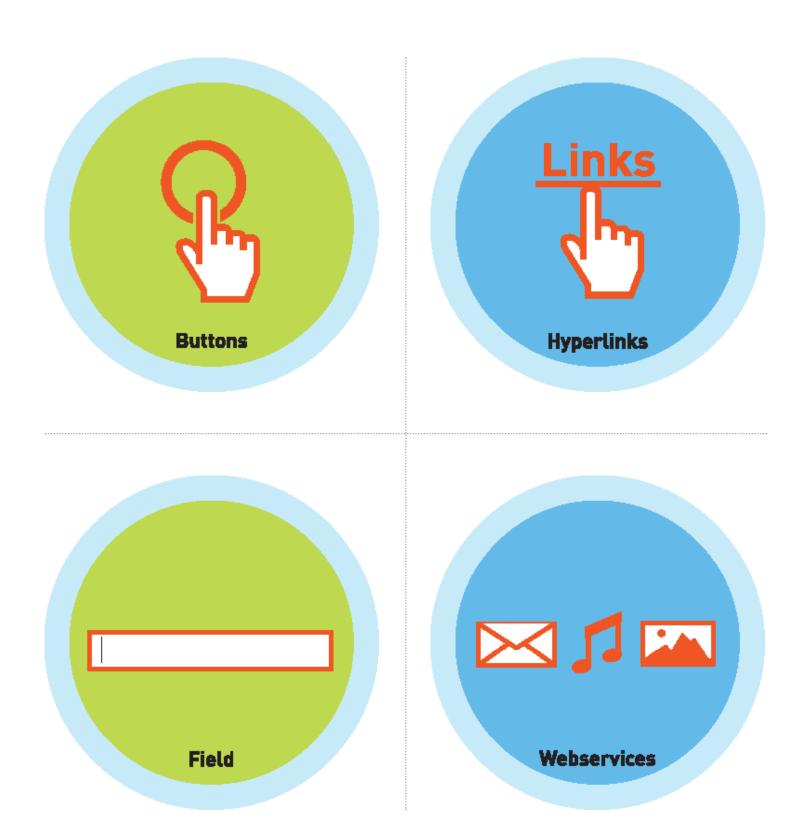


















What am I?

Objective Students are able to identify basic internet terminology.

Differentiated Activity





Materials

What am I Clue Cards (3), What am I Badges (3), Scissors, A bowl or box

Activity Description



Players are each given a lesson badge. However, in this version, players do NOT look at their badges.



One member of the group shows their lesson badge and asks the group or partner, "What am !?"



Players give clues to the player wearing the badge to help them guess what badge they are.

Instead the card must be put on the players body where they can not see it. Students are paired or put into small groups.





Each player takes a turn giving clues. When then player wearing the lesson badge guesses correctly, another players walk around and look at each others badges.



Please refer to your supplemental guide for support on reinfrocement and prompting.

Units 1. Internet Basic Vocabulary

What am I?_Clue Card

Clue:

- I am a computer network that connects people all over the world.
- I can be viewed from a house, classroom, city, state I can interact and view with same website with people across the world. What am I?

Answer: I am the internet.



Units 1. Internet Basic Vocabulary

What am I?_Clue Card

- Clue: I am a place you visit on the internet.
- I have photos and videos and more. What am I?
- I have text.

Answer: I am a Website.



Units 1. Internet Basic Vocabulary

What am I?_Clue Card

Clue:

- I can discover things.I can talk and exchange ideas.
- I can view pictures. What am I?

Answer: I am chat, share, and search.



Units 1. Internet Basic Vocabulary

What am I?_Clue Card

Clue: I am a part of website.

- I have text, videos and photos on me. I am on each website. What am I?

Answer: I am a Webpage.



Units 1. Internet Basic Vocabulary

What am I?_Clue Card

Clue: • Every w

- Every website has One of me.
- I am the first page on the website.
- You click on me to visit a website's page.

What am I?





Units 1. Internet Basic Vocabulary

What am I?_Clue Card

Clue: • Eve

- Every Time you visit a website you must look at everything before clicking.
- everything before clicking.
 Always ask yourself—What am I looking for?
- It is important to take your time before clicking because you must be _____. What am I?

Answer: I am Careful.



Units 1. Internet Basic Vocabulary

What am I?_Clue Card

- I am located at top or side of each webpage.

Clue:

My words help you visit webpages on a website.
My words help you know what is on each webpage.
What am 1?

Answer: I am a Menu Bar.



Units 1. Internet Basic Vocabulary

What am I?_Clue Card

Clue:

- I am a picture that stands for something else.
- There are many different pictures of me.
- There is a video, chat, and search picture of mewhat am I?

Answer: I am an Icon.



Units 1. Internet Basic Vocabulary

What am I?_Clue Card

Clue:

- I am an Icon with another name. When you click on me something will happen.
- I am a picture just like the icon but have another name. What am I?

Answer: l am a Button.



Units 1. Internet Basic Vocabulary

What am I?_Clue Card

Clue:

- I am on a webpage.
- I'm a white box that you type words in.
- You have to type word/s inside my white box. What am !?

Answer: I am a field



Units 1. Internet Basic Vocabulary

What am I?_Clue Card

Clue:

- I am a word or group of words.When you click on me I will connect you to another webpage.
- I am blue and underlined. What am I?

Answer: I am a hyperlink.



Units 1. Internet Basic Vocabulary

What am I?_Clue Card

Clue:

- I can help you with many tasks.
 You can use me to help you send email.
- You can use me to help you listen to music and lots more. What am I?

Answer: I am a Webservice.






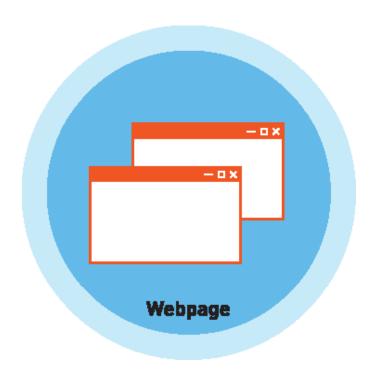

























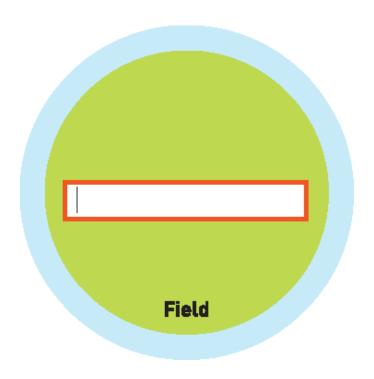




















Pre-Implementation Assessment Data

| Test Administrator: | | | | | | | |
|---|--|---|--|--|--|--|--|
| Student: | Age: | Directions: | | | | | |
| Special Education Classification: | | Administer the Pre-Implementation Assessment Data Form and the Student Assessment to determine the baseline knowledge of the student. | | | | | |
| Verbal Ability less than 4 words 4-5 words / fragmen Reading Comprehension on or above grade le 1-2 years below gra 3-4 years below gra more than 4 years b Unit 2. Basics of Broy Objective: Student is able TRIAL 1 | de level de level de level elow grade level | Place the Student Assessment Form in front of the student. To allow the student to focus on one question at a time, consider covering a portion of the page. Speak the question Statements marked with a Q to prompt the student. The student may speak, point or circle their answer. If the student gives the correct answer as their first response, mark a 1 in the score box. If the student gives an incorrect answer as their first response, mark a 0 in the score box. At the end of the assessment, add the number of correct answers and mark it in the total correct answers box at the bottom of the Data Form. | | | | | |
| Q Circle the picture that a. picture of a brows b. picture of an appl c. picture of refresh • Acceptable answer: a | e button | Enter 1 for a correct answer Enter 0 for an incorrect answer | | | | | |
| • Student answered in: | | complete sentence age-appropriate language | | | | | |
| Q What must you do first a. safari icon b. forward arrow c. key word in field b. • Acceptable answer: a | 00X | Enter 1 for a correct answer Enter 0 for an incorrect answer | | | | | |
| • Student answered in: | less than 4 words 4-5 words / fragment | complete sentenceage-appropriate language | | | | | |







TRIAL 3

| Q Which one of these images will NOT let you view th | ne internet? |
|--|--|
| a. firefox icon b. calendar icon c. safari browser window | Enter 1 for a correct answer Enter 0 for an incorrect answer |
| Acceptable answer: b. | |
| Student answered in: less than 4 words 4-5 words / fragment | complete sentenceage-appropriate language |
| TRIAL 4 | |
| ${\sf Q}$ Look at the image of the website. Where is the UR | L? |
| image: picture of a browser with an address bar and a url.Acceptable answer: url. | Enter 1 for a correct answer Enter 0 for an incorrect answer |
| • Student answered in: less than 4 words | complete sentence |
| 4-5 words / fragment | age-appropriate language |
| TRIAL 5 | |
| Q Find the icon on the browser window that will let y a. scroll bar b. field box c. refresh icon Acceptable answer: c. | Enter 0 for an incorrect answer |
| Student answered in: less than 4 words 4-5 words / fragment | complete sentenceage-appropriate language |
| Unit 2 Total score : | |
| Enter the number of correct answers. | total correct answers % |
| When the student completes this unit in the learning system, you will receive their score for completing the unit's objective. You can compare their baseline score and the progress made to determine the student growth. | Total correct 1= 20% answers: 2= 40% 3= 60% 4= 80% 5= 100% |







Student Assessment

| - | | | | | | | |
|------------|----|---|----|----|---|---|--|
| \ 1 | ь. | П | | ΙД | n | • | |
| _ | u | u | ıu | ı | | ı | |

| Name: | | Age: | |
|-------|--|------|--|
|-------|--|------|--|

Unit 2. Basics of Browser

Objective: Student is able to operate basic elements of a browser.

TRIAL 1 Circle the picture that will let you **view** a website.



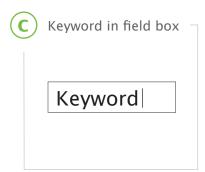




TRIAL 2 What must you do first to **open** a browser?







TRIAL 3 Which one of these images will **NOT** let you view the internet?














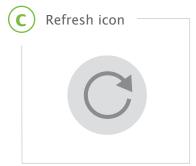
TRIAL 4 Look at the image of the website. Where is the URL?



Find the icon on the browser window that will let you **reload** a webpage that you are viewing.













TRIAL 4 Look at the image of the website. Where is the URL?



Find the icon on the browser window that will let you **reload** a webpage that you are viewing.



