



February Week 3 Digitability Stadium A Football-themed Budgeting Activity







TechCrunch



Materials

- Digitability Stadium Catalogue (printed or displayed)
- Differentiated Budgeting Activity Worksheets
- Calculator (as needed)
- Pencil

Instructions:

- Using the Digitability Stadium Catalogue, students will answer questions related to the prices of items shown (tickets, snacks, and souvenirs).
- Students (independently or with assistance) will complete differentiated budgeting activity worksheets depending on their level of needed support.
- Students will answer questions about the activity and earn Bankability dollars for following directions, participating, and remaining on-task.
- Teachers will upload dollar amounts to the students' Bankability accounts (if applicable).

Differentiated Instruction:

- Tier 1: Students will answer word problems regarding a budget and asked to make purchases from Digitability Stadium without exceeding their given amount. They will determine if they have enough money in their budgets to make purchases.
- Tier 2: Students will determine if the amount of money in their given budgets is enough to purchase specific items within the Digitability Stadium Catalogue.
- Tier 3: Students will circle the correct number of dollars needed to make a purchase from the Digitability Stadium Catalogue

Incorporate Bankability:

- Students will answer questions about the activity and earn Bankability dollars for following directions, participating, and remaining on-task.
- Teachers will enter dollar amounts to the students' Bankability accounts.





Digitability Be Work Ready!

WELCOME TO DIGITABILITY STADDOD









MSNBC TechCrunch

Digitability Stadium Catalogue



MSNBC TechCrunch

Digitability Be Work Ready!



Dr

n



SILICON VALLEY

OVATION

Digitability Stadium Catalogue



Digitability Be Work Ready!



D

OVATION

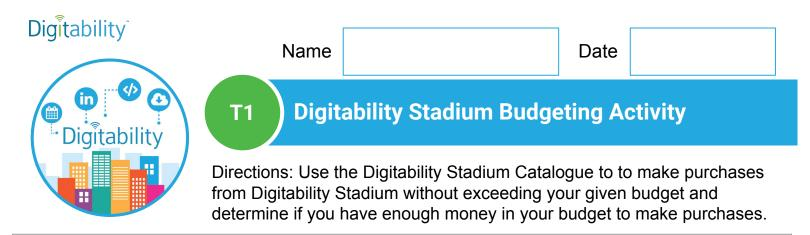
Digitability Stadium Catalogue

INNOVATION UMMIT



Digitability Be Work Ready!





Scenario 1

You have a budget of \$125. You want to buy one ticket, two snacks, and two souvenirs. Write down one potential combination of the items you could purchase.

Ticket:	Price:	Souvenir:	Price:
Snack:	Price:	Souvenir:	Price:
Snack:	Price:	Total:	Under budget?

Scenario 2

You have a budget of \$75. You want to buy one ticket, one snack, and one souvenir. Write down one potential combination of the items you could purchase.

Ticket:	Price:		
Snack:	Price:		
Souvenir:	Price:	Total:	Under budget?

Scenario 3

You have a budget of \$100. You want to buy one ticket, two snacks, and one souvenir. Write down one potential combination of the items you could purchase.

Ticket:	Price:	Souvenir:	Price:
Snack:	Price:		
Snack::	Price:	Total:	Under budget?

Digitability	Name		Date	
Digitability	T2 Digitability Stadium Budgeting Activity			
	amount of money	e Digitability Stadium Catalo in your given budgets is eno gitability Stadium Catalogue	ough to p	

Scenario 1

You have a budget of \$125. You want to buy a front row ticket, a large popcorn, a large soda, and a beanie. Do you have enough money in your budget to buy all of the items?

Ticket:	Beanie:	
Large Popcorn:	Total:	
Large Soda:	Do you have enough money?	

Scenario 2

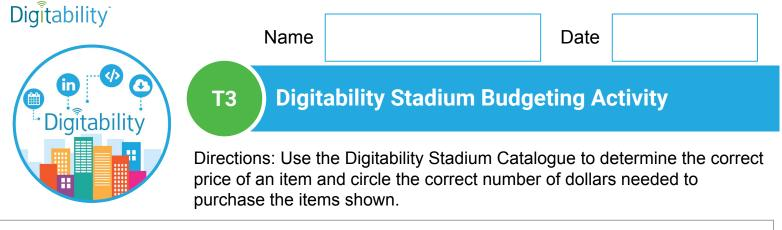
You have a budget of \$110. You want to buy a lower deck ticket, large nachos, a small soda, and a jersey. Do you have enough money in your budget to buy all of the items?

Ticket:	Jersey:	
Large Nachos:	Total:	
Small Soda:	Do you have enough money?	

Scenario 3

You have a budget of \$90. You want to buy a lower deck ticket, chicken tenders, a large soda, and a hat. Do you have enough money in your budget to buy all of the items?

Ticket:	Hat:	
Chicken Tenders:	Total:	
Large Soda:	Do you have enough money?	



Scenario 1

Circle the correct amount of money needed to purchase a front row ticket.













Scenario 2

Circle the correct amount of money needed to purchase a beanie.













Scenario 3

Circle the correct amount of money needed to purchase a salted pretzel.



















Directions: Keep this page safe! After each lesson, mark down the date and the dollars you earned.



Access the interactive Google Template Version.

DATE	GOAL Income	DOLLARS EARNED:





Find All Bills Here